

Precautions Regarding the Use of Product Information or Data in this document

Please check the following details in advance before making use of product information or related data posted on this website. HTK will assume that a customer agreed to following details of Use at the time when customer used this document, so before using it, please be sure to read the following.

This document does not guarantee the performance of product, but reference information for initial confirmation use. Specifications and other displayed information may be subject to change without prior notice for product improvement, etc., and product specifications shall be based on officially exchanged specifications documents. When considering or ordering our products, please contact our sales office.

• While the Company is working to improve quality and reliability, please design safely in preparation for all eventualities. When designing, use products within the range of guarantees such as maximum rated value, operating supply voltage and operating temperature, etc. Please note that the Company shall not be held liable for consequences of the operation of products caused by incorrect or inappropriate use of products posted in this document, such as use exceeding guaranteed values.

• The products displayed in this document are intended to be used in general electronics equipment (information, communications and audio-visual equipment, measuring instruments, etc.). If you are considering using products in equipment or systems that require special degrees of quality and reliability, and whose failure or malfunction may directly threaten human life or cause bodily harm (such as transportation equipment, safety devices, aviation and space use, nuclear power control or medical equipment including life support equipment), please contact our sales office. Please note that the Company shall not be held liable for damages, etc., caused by such use without prior consultation.


• The technical information posted in this document is intended to explain the typical operation and application of products, and does not guarantee or grant license to the intellectual property rights or other rights of the Company or any third party when using them.

Please note that the Company shall not be held liable for any defects or damages based on the purchase of the Company's products outside of authorized official sales channels, or use of counterfeit products.

• Export licenses and approvals based on the Foreign Exchange and Foreign Trade Act are required for export of regulated cargo and services, as defined under the Act, among the products listed in this document.

• The content displayed in this document is subject to change without prior notice. Users will not be contact regarding any changes to data. Please also note that the Company shall not be held liable for any loss of failure caused by the change, deletion or modification of data content.

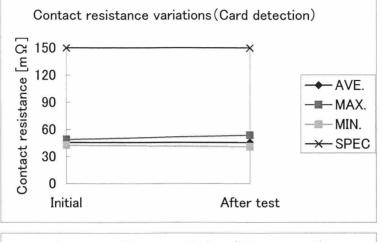
Card insertion an		Product : SD Memory Card Socket	
removal life	a TEST REPORT	Date No. AXA2R63361-M-005	
		Page No. 1/3	
Purpose To confirm characteristics of card insertion and removal life in accordance with spec. Sample SD Memory card socket (Applicable to SDIO R-type, reverse type) Stand-off 1.5mm 【AXA2R63361-M】 (n=3)			
Ope Sam	Card insertion and removal with the substrate fixed. (ations per hour not over is mounted on the substrate. is operated by the special machine.	
- Cor	• Card insertion fo • Card removal foro tact resistance : Measured	ce : Min. 1 N Max.40 N	
Test result	ontact resistance variations		

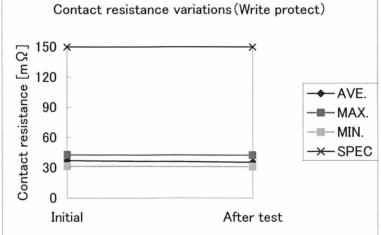


			DATE: Jul., 15, 2009
HONDA TSUSHIN KOGYO CO., LTD.	DRAWN BY	T-Sato	REVIEWED BY
	CHECKED BY	N. Azawa	APPROVED BY K Kasho

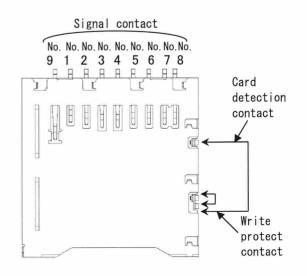
Card insertion and removal life

Product :	SD Memory Card Socket
Date No.	AXA2R63361-M-005
Page No.	2/3





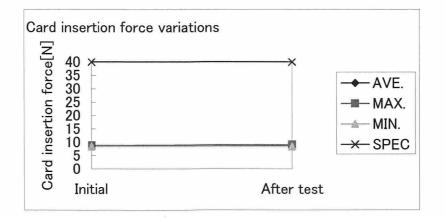
• It is satisfied with the standard value, there is no problem.

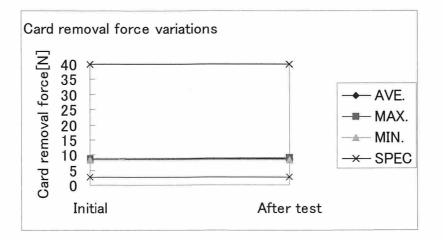


Card	insert	cion	and
removal		life	Э

Product :	SD Memory Card Socket
Date No. AXA2R63361-M-005	
Page No.	3/3

2. Card insertion and removal force variations





- It is satisfied with the standard value, there is no problem.
- Card insertion force : the load for cum-lock.
- Card removal force : the load for cum-unlock.

Judgement

No problems are observed.